KENWOOD FIRE PROTECTION DISTRICT 9045 Sonoma Highway Kenwood, CA 95452 AGENDA

REGULAR DISTRICT BOARD OF DIRECTORS MEETING

Location 9045 Sonoma Highway, Kenwood

Agendas and Board Packets are available on our website: kenwoodfire.com

Virtual Meeting

March 11, 2025

Director Doss Location North Fire Station, 39250 Highway One, The Sea Ranch, CA 95497

Join Zoom Meeting

https://zoom.us/j/98754698772?pwd=ulMzEcJp0pHBJJPjWY5AViVdKtIRGu.1

Meeting ID: 987 5469 8772

Passcode: 268882

By Phone: +16699006833 (San Jose)

Date: March 11, 2025

CALL TO ORDER

- 1. CHANGES TO THE AGENDA
- 2. MINUTES OF THE PREVIOUS MEETING FEBRUARY 11, 2025.
- 3. FIRE CHIEFS REPORT
- 4. ADMINISTRATORS REPORT
- 5. APPROVAL OF CLAIMS AND REVIEW OF ESTIMATED EXPENSES FOR MARCH

PUBLIC COMMENT: it should be understood that the Board will not respond to nor take action on presentations under "Public Comment." This is simply a time for members of the audience to address the Board regarding items not on the agenda. Each presentation shall be **limited to 3 minutes.**

- 6. ACTION ITEMS: None
- 7. NON-ACTION ITEMS:

- a. LAFCO update
- b. Discussion item-Directors for new fire district
- c. Follow up re memo from Directors Atkin and Moretti
- d. Committee Reports- HR, Consolidation, Facilities, Finance and Grants

8. ANNOUNCEMENT OF CLOSED SESSION: NONE

Following the announcement of Close Session items, and prior to recess into Closed Session, the public may speak up to 3 minutes on items to be addressed in Closed Session.

RECESS TO CLOSED SESSION AND RECONVENE TO OPEN SESSION

9. GOOD OF THE ORDER

10.ADJOURN

KENWOOD FIRE PROTECTION DISTRICT REGULAR MEETING OF THE BOARD OF DIRECTORS February 11, 2025, MEETING MINUNTES

- Call to Order: The meeting was called to order at 4:00PM by Chair Cooper. Director Atkin,
 Moretti and Uboldi were present. Director Doss was remote from The Sea Ranch and came
 online at 4:03pm. District Administrator Tony Ghisla and Fire Chief Steve Akre were also in
 the meeting.
- 2. Changes to the Agenda: None
- Minutes of the Previous Meeting: Moved as presented by Director Atkin and seconded by Director Moretti. There was no discussion-motion passed 5-0. There were no comments from the public.
- 4. Fire Chief Report: Chief Akre went through his report in the board package.
- 5. <u>District Administrators Report:</u> Tony Ghisla reviewed his report in the board package.
- 6. <u>Approval of Claims:</u> Tony Ghisla reviewed the claims report in detail. Director Uboldi made a motion to approve the claims as presented and Director Atkin seconded the motion and approved 5-0. There were no comments from the public.
- 7. Public Comment: None
- 8. Action Items: None

9. Non-Action Items

- a. <u>LAFCO update</u>: Director Moretti said the LAFCO Board approved the recommendation from Sonoma Valley to move forward with the consolidation.
- b. <u>Discussion Item Directors for new fire district</u>-Chair Cooper asked that the Directors consider the 2 positions for directors for the new district. Director Doss and Director Atkin said they would be unable to hold a position. Chair Cooper said we should sort this out over the next several meetings.
- c. Review of memo from Directors Atkin and Moretti: Director Atkin presented a memo that he and Director Moretti authored. Questions that came up from the memo were what the fire service would look like as a fresh start, what would be the staffing, equipment etc needs, i.e. a fresh look. He said it would be good to hold a 'fire fair' where vendors and the community could come together and look at how homes could be protected. Director Moretti felt that after the LA fires, the fire service will be looked at more closely. He said Sonoma Mountain has been an unburned area for years and what should we be doing to mitigate any potential fire risk. Chief Akre presented a memo to the Board as to what Sonoma has been doing since 2017. He went over the memo with Gary Johnson, Captain in Sonoma.

d. Committee Reports

KENWOOD FIRE PROTECTION DISTRICT REGULAR MEETING OF THE BOARD OF DIRECTORS February 11, 2025, MEETING MINUNTES Page 2 of 2

- HR- No report
- <u>Consolidation</u>- No report
- <u>Facilities</u>- Director Uboldi said the facilities committee met with Mike Ross to discuss the remodel of the station. Mike will get back to Director Uboldi with an initial proposal.
- Finance: No report
- Grants-No report
- 10. Announcement of Closed Session: None
- 11. Good of the Order No discussion
- 12. <u>Adjourn</u>: A motion was made by Director Moretti and seconded by Director Atkin to adjourn the meeting at 5:06PM. Motion passed 5-0.

Respectfully submitted,	Attest:	
Tony Ghisla, District Administrator	John Cooper, Director	

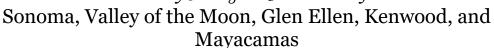
Kenwood Fire Protection District March 11, 2025 Board Meeting

- Fire Chief Report
- District Administrator Report



Sonoma Valley Fire District

Proudly Serving the Communities of





DATE: 3/11/2025

TO: Sonoma Valley and Kenwood Board of Directors

FROM: Chief Akre

SUBJECT: Monthly Activity Report – February 2025

A. ADMINISTRATIVE:

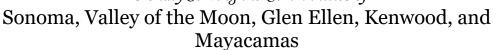
- 1. SDC: We have fully executed the contract extension for one more (and final) year through 7/1/2025. At the request of the State we are currently staffing SDC (Station 10) on Saturdays and Sundays. We were notified this week that the one remaining SDC Fire Employee will be moving to Napa soon and there will be no presence at SDC except weekends. We are coordinating with DGS leadership on the operations and details.
- KWD: We are now in the LAFCO protest period which will end on April 2. We will be informed of the results at that LAFCO Meeting. We have had just a couple of calls from Kenwood residents inquiring about the special tax and the protest process.
- 3. REDCOM Update: The SCFCA's funding agreement with REDCOM and the REDCOM 25-26 Budget was approved on 3/6/25. Our next meeting will be on 7/3 at 2 pm.
- 4. Measure H update: We continue to move forward with all implementation plans. The funding agreements were approved by both the BOS and the SVFD Board. The backfill agreement has been crafted and will go to the SCFCA for approval on 3/12.
- 5. We held our monthly Command Staff Meeting as well as weekly Executive Chiefs meetings.
- 6. I attended the monthly Cal Chiefs E-Board, Northern Area Directors, and Legislative Task Force meetings.
- 7. The SCFCA held its first Executive Board of Directors meeting. The FSWG has completed Zone reviews for all Zones except Zone 4, which is in the process of being scheduled.
- 8. I attended the LAFCO Meeting on 3/5 and the Commission unanimously approved the reorganization of both Monte Rio and Sebastopol into the Gold Ridge FD. Protest periods are started for both.
- 9. February's SCFCA meeting at Petaluma was the annual Installation and Retiree luncheon. It was very well attended and our own Deputy Chief Trevor Smith was awarded the Harry

630 Second Street West • Sonoma • California • 95476-6901 Business: (707) 996-2102 • <u>svfra@svfra.org</u> • Fax: (707) 996-2868



Sonoma Valley Fire District

Proudly Serving the Communities of





Quinlan award for outstanding Fire Prevention professional. March's meeting will be on 3/12 at the Santa Rosa Training Center.

B. INCIDENTS:

1. Monthly Incident sheets for February are attached.

C. BUDGET/FINANCE:

- 1. We expect to have received our first Measure H revenues by the time of the Board meeting.
- 2. The annual audit is on the agenda as a separate item.

D. PERSONNEL:

- 1. We have two FF/PM candidates in the pre-employment process and will be starting a new hire academy on 3/17.
- 2. We have accepted the resignation of one of our FF/PM's who is going back to a previous FD in his hometown. We now have two vacancies that we will fill in the late Spring.

E. TRAINING:

- 1. Almost all of our full-time companies circled through the SRFD training tower to attend TECC training as part of the SOCO chiefs association acting shooter training. TECC is phase one of the program and focuses on rapid casualty care in hostile environments. We also had 4 members teaching at that class over the 2 weeks including TO Loftus. The program was a success, and we delivered the training to over 325 first responders in the county!
- 2. Rescheduled Haz Mat and Swiftwater were completed
- 3. Auto Extrication training
- 4. Volunteers starting annual structural taskbooks including Engine Company Evolutions, SCBA, and ground ladders.

F. EQUIPMENT:

- 1. We will take delivery of our new ambulance next week. This is one of two new ambulances that we expect to this calendar year.
- 2. 3396 was returned from Hi-Tech and is back in service in Kenwood. The 3395 and 3398 are back at their home stations.

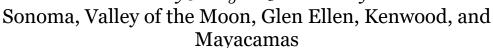
G. BUILDINGS & LAND:

1. The New Station 2 project: we are working on our application to LAFCO through PRMD to be annexed into the Sanitation District. We are also working on developing an RFQ



Sonoma Valley Fire District

Proudly Serving the Communities of





for a progressive design build model. We held a kick-off meeting with Kitchell to start the public engagement/communications.

- 2. We have met with three different architects for concept designs for the remodel of the Kenwood Station. We expect to have designs to present to the Kenwood Board in April.
- 3. The new station/memorial sign is complete, and work is being done on the 9/11 Steel monument Design.

H. PREVENTION & COMMUNITY OUTREACH:

- 1. Prevention Inspector Job Title and Description change is before you as a separate agenda item.
- 2. See attached monthly activity report.
- 3. SVFD ISO Ratings:
 - a. City: Class 1
 - b. Unincorporated valley, including GE, VOM & Eldridge: Class 2 (Class 10 if over 5 miles from a fire station)
 - c. Mayacamas Service Area: Class 8B (Class 10 if over 5 miles from a fire station)

I. ASSOCIATION NEWS AND UPCOMING EVENTS:

- 1. SVFA's Bud Keechler Firefighter Appreciation Crab Feed was a huge success.
- 2. The SCFDA Dinner/Meeting in Kenwood was a great event and very well attended. Thank you to DAO Ghisla, Captain Campbell, and the Kenwood Board for their support of this event.
- 3. FDAC Conference is 4/1-4/4 in Napa.
- 4. SCFDA Elected Graton Director Jonathan Hebel to serve as the Vice President.
- 5. The next SCFDA Dinner/Meeting will be on 4/24 at Rancho Adobe.



Sonoma Valley Fire District 630 2nd St. W. Sonoma, CA 95476 707-996-2102 www.sonomavalleyfire.org

<u>Administration Monthly Report - Strategic Plan Alignment (V1_5_30_24)</u>

,	** Description **	Staff	Strategic Plan Allignment
,	Attanded the Concess Valley Visiters Described		
	Attended the Sonoma Valley Visitors Bureau event to learn about their plans for marketing	Gary Johnson	Objective 3B Diversify and broaden our community outreach to provide access and information to all cross-sections of our community., Objective 3C Continue to seek opportunities to collaborate with local and regional stakeholders to cultivate and unify services for a shared benefit.
ations Division			
oecial Project Work	Attended Santa Rosa Engineer test as Raters	Mason Lewis,Christopher Derner	Objective 3C Continue to seek opportunities to collaborate with loca and regional stakeholders to cultivate and unify services for a shared benefit., Objective 4D Pursue and develop collaborative training efforts to enhance service delivery among regional partners.
ention Division			
		Jason Stayton	Objective 3C Continue to seek opportunities to collaborate with local and regional stakeholders to cultivate and unify services for a shared benefit.
		Mason Lewis	Objective 3B Diversify and broaden our community outreach to provide access and information to all cross-sections of our community.
eeting (Other)	Meeting with Fire Forward to discuss MOU agreement, Van	Mason Lewis	Objective 3C Continue to seek
	ention Division venile Fire Safety e Extinguisher emonstration/Training	ention Division venile Fire Safety NYFIC with MCFIT presented Youth Fire Setter's academy at Novato FPD. Hannah Academy Class demonstration for extinguishers first aid, electrical panel etc	ecial Project Work Attended Santa Rosa Engineer test as Raters Mason Lewis, Christopher Derner Partion Division Venile Fire Safety NYFIC with MCFIT presented Youth Fire Setter's academy at Novato FPD. Responsible Fire Safety Novato FPD. Hannah Academy Class demonstration for extinguishers first Mason Lewis aid, electrical panel etc

1 of 3 Printed On: 03/07/2025 05:02:25 AM

Date	Sub-Category	** Description **	Staff	Strategic Plan Allignment
		Hooser burn plans, training plans and future collaboration on prescribed fires within the district.		opportunities to collaborate with local and regional stakeholders to cultivate and unify services for a shared benefit., Objective 3D Integrate and cooperate with entities participating in wildfire preparedness and prevention to enhance community and firefighter safety.
02/12/2025	Meeting	Meeting with Fire Forward to discuss partnership between Fire forward and Sonoma valley fire. Planning meeting for upcoming Van Hooser rx and training burn. FF requested joint training prior to burn to help introduce their employees and operations to ours.	Mason Lewis	Objective 3C Continue to seek opportunities to collaborate with local and regional stakeholders to cultivate and unify services for a shared benefit., Objective 3D Integrate and cooperate with entities participating in wildfire preparedness and prevention to enhance community and firefighter safety., Objective 4D Pursue and develop collaborative training efforts to enhance service delivery among regional partners.
02/25/2025	Meeting	Attended monthly Grove street fire safe council meeting. discussed partnership with Sonoma resource conservation district for shaded fuel break project. Approved and Passed Burn pile workshop to be hosted by GSFSC and SVFD. Date TBD	Mason Lewis	Objective 3D Integrate and cooperate with entities participating in wildfire preparedness and prevention to enhance community and firefighter safety.
02/19/2025	Vegetation/Fuels	Meeting with Chief Tuberville discussing implementation of Vegetation Management using Measure H funds and crews. Reviewed environmental compliance.	Mason Lewis,Trevor Smith	Objective 3D Integrate and cooperate with entities participating in wildfire preparedness and prevention to enhance community and firefighter safety.
02/24/2025	Administrative	On 2/34/25 The State of CA released new maps identifying fire hazard severity zones in the local responsibility area. More info is available on our website. We will be required (by legislation) to adopt these maps locally. The changes will affect our customers as it relates to construction requirements for new development as well as possible increased vegetation management and defensible space requirements. This is not supposed to affect insurance rates and qualification. My office is educating the public (website) and is in the process of preparing maps for SVFD Board Adoption. Additionally we are working with the City of Sonoma on this	Trevor Smith	None

2 of 3 Printed On: 03/07/2025 05:02:25 AM

Date	Sub-Category	** Description **	Staff	Strategic Plan Allignment
		same process.		
03/04/2025 A	Administrative	Attended the Board of Forestry 0-5ft / aka Zone 0 Rulemaking meeting. This was a 5 hour meeting going over the new rules. This is one of many mandated meetings (to accept public comment) before the new laws go into effect. These new rules were created by State Legislation AB3074, and have recently been stalled in th rulemaking process. Secondary to the late season fires in Southern California Governor Newsom required these be implemented ASAP. For information these new rules will be required in the SRA and in the LRA in Very High Fire Hazard Severity Zones. With the recent changes in these maps our customers will be dramatically affected. Initially this will be for new development. After 3 years ALL homes in these areas will be required to comply. Additional information is available on our website.	Trevor Smith,Mason Lewis	None

3 of 3 Printed On: 03/07/2025 05:02:25 AM



SVFD District 1 (City Limits) Monthly Incident Report

Recident Type Category (FD1.21): 3 - Rescue & Emergency Medical Service Incident Service	Basic Incident Type Code And Description (FD1.21)	Total Incidents	Total Incidents Percent of Incidents	Total Property Loss	Total Content Loss	Total Loss	Total Loss Percent of Total
321 - MSIS call, excluding vehicle accident with injuries 3 1.52% 3.23 - MSIOT vehicle accident with injuries 3 1.52% 3.23 - MSIOT vehicle accident with injuries 3 1.52% 3.23 - MSIOT vehicle accident with injuries 3 0.51% 3.23 - MSIOT vehicle accident with injuries 3 0.51% 3.23 - MSIOT vehicle accident with non injuries 7 - MISI 3.28		scue & Eme	gency Medical Service Incide	ent			
Math pilipy 322 - Moltor whicle accident with injuries 3 1.52%	320A - ALS Inter-Facility Transport	3	1.52%				
23.3 Motor wehdelpedestrian accident 1 0.51% 1.01% 1	-	120	60.61%				
MAY Ped)	322 - Motor vehicle accident with injuries	3	1.52%				
Injuries Total: 128		1	0.51%				
Name		1	0.51%				
400 - Hazardous condition, other 2 1,01% 1.01% 1.01% 1.02		Total: 128	Total: 64.65%	Total: 0.00	Total: 0.00		Total: 0.00%
412 - Gas leak (natural gas or LPG) 1 0.51% 1 0.51% 1 1.00% 1	Incident Type Category (FD1.21): 4 - Ha	zardous Con	dition (No Fire)				
424 - Carbon monoxide incident 1 0.51%	400 - Hazardous condition, other	2	1.01%				
Total: 4	412 - Gas leak (natural gas or LPG)	1	0.51%				
No.	424 - Carbon monoxide incident	1	0.51%				
522 - Water or steam leak 1 0.51% 554 - Assist invalid 32 16.16% - Total: 0.00 Total:		Total: 4	Total: 2.02%	Total: 0.00	Total: 0.00		Total: 0.00%
Total: 33 Total: 16.67% Total: 0.00	Incident Type Category (FD1.21): 5 - Se	rvice Call					
Total: 33 Total: 16.67% Total: 0.00	522 - Water or steam leak	1	0.51%				
Incident Type Category (FD1.21): 6 - Good Intent Call Good Intent	554 - Assist invalid	32	16.16%				
600 - Good intent call, other 2 1.01% 600F - False Medical Call 4 2.02% 611 - Dispatched and cancelled en route 15 7.58% 612 - No incident found on arrival at dispatch address 622 - No incident found on arrival at dispatch address 615 - Smoke scare, odor of smoke 1 0.51% 615 - Smoke scare, odor of smoke 1 0.51% 615 - Smoke scare, odor of smoke 1 0.51% 616 - Smoke scare, odor of smoke 1 0.00% 616 - Smoke scare, odor of smoke 1 0.00% 616 - Smoke scare, odor of smoke 1 0.00% 616 - Smoke scare, odor of smoke 1 0.00% 616 - Smoke scare, odor of smoke 1 0.00% 616 - Smoke scare, odor of smoke 1 0.00% 616 - Smoke scare, odor of smoke 1 0.00% 616 - Smoke scare, odor of smoke 1 0.00% 616 - Smoke scare, odor odor odor odor odor odor odo		Total: 33	Total: 16.67%	Total: 0.00	Total: 0.00		Total: 0.00%
600F - False Medical Call 4 2.02% 611 - Dispatched and cancelled en route 15 7.58% 622 - No incident found on arrival at dispatch address 651 - Smoke scare, odor of smoke 1 0.51% 70tal: 26 70tal: 13.13% 70tal: 0.00 70tal:	Incident Type Category (FD1.21): 6 - Go	od Intent Cal	I				
611 - Dispatched and cancelled en route 15 7.58% 622 - No incident found on arrival at dispatch address 651 - Smoke scare, odor of smoke 1 0.51% 70tal: 26 70tal: 13.13% 70tal: 0.00 70tal	600 - Good intent call, other	2	1.01%				
622 - No incident found on arrival at dispatch address 4 2.02%	600F - False Medical Call	4	2.02%				
Section Companies Compan	611 - Dispatched and cancelled en route	15	7.58%				
Total: 26		4	2.02%				
Notice N	651 - Smoke scare, odor of smoke	1	0.51%				
711 - Municipal alarm system, malicious false alarm 715 - Local alarm system, malicious false alarm 715 - Local alarm system, malicious false alarm 735 - Alarm system sounded due to malfunction 745 - Alarm system activation, no fire - 2 1.01% unintentional 746 - Carbon monoxide detector activation, no CO Total: 6 Total: 3.03% Total: 0.00 Total: 0.00 Total: 0.00 Total: 0.00%		Total: 26	Total: 13.13%	Total: 0.00	Total: 0.00		Total: 0.00%
711 - Municipal alarm system, malicious false alarm 715 - Local alarm system, malicious false alarm 715 - Local alarm system, malicious false alarm 735 - Alarm system sounded due to malfunction 745 - Alarm system activation, no fire - 2 1.01% unintentional 746 - Carbon monoxide detector activation, no CO Total: 6 Total: 3.03% Total: 0.00 Total: 0.00 Total: 0.00 Total: 0.00%	Incident Type Category (FD1.21): 7 - Fal	se Alarm & F	alse Call				
Alarm system sounded due to malfunction		1	0.51%				
malfunction 745 - Alarm system activation, no fire - 2 1.01% unintentional 2 0.51% activation, no CO Total: 6 Total: 3.03% Total: 0.00 Total: 0.00 Total: 0.00 Total: 0.00% Incident Type Category (FD1.21): 8 - Severe Weather & Natural Disaster 815 - Severe weather or natural disaster standby Total: 1 Total: 0.51% Total: 0.00 Total: 0.00 Total: 0.00 Total: 0.00 Total: 0.00% Total		1	0.51%				
unintentional 746 - Carbon monoxide detector activation, no CO Total: 6 Total: 3.03% Total: 0.00 Total: 0.00 Total: 0.00 Total: 0.00% Incident Type Category (FD1.21): 8 - Severe Weather & Natural Disaster 815 - Severe weather or natural disaster standby Total: 1 Total: 0.51% Total: 0.00 Total: 0.00 Total: 0.00 Total: 0.00 Total: 0.00% Total: 198 Total: 100.00% Total: 0.00 Total: 0.00 Total: 0.00 Total: 0.00% Total: 0.00%		1	0.51%				
activation, no CO Total: 6 Total: 3.03% Total: 0.00 Total: 0.00 Total: 0.00 Total: 0.00% Incident Type Category (FD1.21): 8 - Severe Weather & Natural Disaster 815 - Severe weather or natural disaster 1 0.51% Total: 1 Total: 0.51% Total: 0.00 Total: 0.00 Total: 0.00 Total: 0.00% Total: 198 Total: 100.00% Total: 0.00 Total: 0.00 Total: 0.00 Total: 0.00%		2	1.01%				
Incident Type Category (FD1.21): 8 - Severe Weather & Natural Disaster 815 - Severe weather or natural disaster standby Total: 1		1	0.51%				
815 - Severe weather or natural disaster standby Total: 1 Total: 0.51% Total: 0.00 Total: 0.00 Total: 198 Total: 100.00% Total: 0.00 Total: 0.00%		Total: 6	Total: 3.03%	Total: 0.00	Total: 0.00		Total: 0.00%
Total: 1	Incident Type Category (FD1.21): 8 - Se	vere Weathe	r & Natural Disaster				
0.00 Total: 198 Total: 100.00% Total: 0.00 Total: 0.00 Total: Total: 0.00%		1	0.51%				
		Total: 1	Total: 0.51%	Total: 0.00	Total: 0.00		
		Total: 198	Total: 100.00%	Total: 0.00	Total: 0.00		Total: 0.00%

1 of 2 Printed On: 03/01/2025 11:42:06 AM

Report Criteria

Basic Incident Type (Fd1.21): Is Not Blank

Basic Incident Date Original (Fd1.3): Is Within last_32_days

Agency Name: Is Equal To Sonoma Valley Fire District

Basic Incident Zone/District Number (Fd1.32): Is Equal To SON1(33) - SVFD District 01

Description

This report will be sent monthly to selected list

2 of 2 Printed On: 03/01/2025 11:42:06 AM



SVFD District 5 (Glen Ellen) Monthly Incident Report

Basic Incident Type Code And Description (FD1.21)	Total Incidents	Total Incidents Percent of Incidents	Total Property Loss	Total Content Loss	Total Loss	Total Loss Percent of Total
Incident Type Category (FD1.21): 1 - Fir	e					
114 - Chimney or flue fire, confined to chimney or flue	1	3.23%	0.00	0.00	0.00	
	Total: 1	Total: 3.23%	Total: 0.00	Total: 0.00	Total: 0.00	Total: 0.00%
Incident Type Category (FD1.21): 3 - Re	scue & Emer	gency Medical Service Incide	ent			
321 - EMS call, excluding vehicle accident with injury	16	51.61%				
	Total: 16	Total: 51.61%	Total: 0.00	Total: 0.00	Total: 0.00	Total: 0.00%
Incident Type Category (FD1.21): 4 - Ha	zardous Con	dition (No Fire)				
400 - Hazardous condition, other	6	19.35%				
412 - Gas leak (natural gas or LPG)	1	3.23%				
	Total: 7	Total: 22.58%	Total: 0.00	Total: 0.00	Total: 0.00	Total: 0.00%
Incident Type Category (FD1.21): 5 - Se	rvice Call					
553 - Public service	1	3.23%				
554 - Assist invalid	1	3.23%				
	Total: 2	Total: 6.45%	Total: 0.00	Total: 0.00	Total: 0.00	Total: 0.00%
Incident Type Category (FD1.21): 6 - Go	od Intent Cal	I				
611 - Dispatched and cancelled en route	3	9.68%				
651 - Smoke scare, odor of smoke	1	3.23%				
	Total: 4	Total: 12.90%	Total: 0.00	Total: 0.00	Total: 0.00	Total: 0.00%
Incident Type Category (FD1.21): 7 - Fal	se Alarm & F	alse Call				
745 - Alarm system activation, no fire - unintentional	1	3.23%				
	Total: 1	Total: 3.23%	Total: 0.00	Total: 0.00	Total: 0.00	Total: 0.00%
	Total: 31	Total: 100.00%	Total: 0.00	Total: 0.00	Total: 0.00	Total: 0.00%

Report Criteria

Basic Incident Type (Fd1.21): Is Not Blank

Basic Incident Date Original (Fd1.3): Is Within last_32_days

Agency Name: Is Equal To Sonoma Valley Fire District

Basic Incident Zone/District Number (Fd1.32): Is Equal To SON5(33) - SVFD District 05

Description

This report will be sent monthly to selected list

1 of 1 Printed On: 03/02/2025 02:01:10 AM



SVFRA District 6 (KFPD) Incidents Within the District - by Type

Basic Incident Type Code And Description (FD1.21)	Total Incidents	Total Incidents Percent of Incidents	Total Property Loss	Total Content Loss	Total Loss	Total Loss Percent of Total				
Incident Type Category (FD1.21): 3 - Rescue & Emergency Medical Service Incident										
321 - EMS call, excluding vehicle accident with injury	7	53.85%								
324 - Motor vehicle accident with no injuries.	1	7.69%								
	Total: 8	Total: 61.54%	Total: 0.00	Total: 0.00	Total: 0.00	Total: 0.00%				
Incident Type Category (FD1.21): 4 - Ha	zardous Con	dition (No Fire)								
400 - Hazardous condition, other	1	7.69%								
	Total: 1	Total: 7.69%	Total: 0.00	Total: 0.00	Total: 0.00	Total: 0.00%				
Incident Type Category (FD1.21): 5 - Se	rvice Call									
554 - Assist invalid	1	7.69%								
	Total: 1	Total: 7.69%	Total: 0.00	Total: 0.00	Total: 0.00	Total: 0.00%				
Incident Type Category (FD1.21): 6 - Go	od Intent Cal	I								
600A - Accidental Medical Alarm Button Push	1	7.69%								
611 - Dispatched and cancelled en route	1	7.69%								
	Total: 2	Total: 15.38%	Total: 0.00	Total: 0.00	Total: 0.00	Total: 0.00%				
Incident Type Category (FD1.21): 7 - Fal	se Alarm & F	alse Call								
745 - Alarm system activation, no fire - unintentional	1	7.69%								
	Total: 1	Total: 7.69%	Total: 0.00	Total: 0.00	Total: 0.00	Total: 0.00%				
	Total: 13	Total: 100.00%	Total: 0.00	Total: 0.00	Total: 0.00	Total: 0.00%				

Report Filters

Basic Incident Date - Derived (Fd1.3): is between '2/1/2025' and '2/28/2025'

Report Criteria

Basic Incident Type (Fd1.21): Is Not Blank

Agency Name: Is Equal To Sonoma Valley Fire District

 ${\sf Basic\ Incident\ Zone/District\ Number\ (Fd1.32):\ Is\ Equal\ To\ SON6(33)-SVFD\ District\ 06\ KW}}$

Description

All incidents in District 6

1 of 1 Printed On: 03/06/2025 12:23:39 AM

SVFD District 8/9 (Mayacamas) Monthly Incident Report

Basic Incident Type Code And Description (FD1.21)	Total Incidents	Total Incidents Percent of Incidents	Total Property Loss	Total Content Loss	Total Loss	Total Loss Percent of Total
Incident Type Category (FD1.21): 4 - Ha	zardous Con	dition (No Fire)				
400 - Hazardous condition, other	1	50.00%				
	Total: 1	Total: 50.00%	Total: 0.00	Total: 0.00	Total: 0.00	Total: 0.00%
Incident Type Category (FD1.21): 6 - Go	od Intent Cal	I				
611 - Dispatched and cancelled en route	1	50.00%				
	Total: 1	Total: 50.00%	Total: 0.00	Total: 0.00	Total: 0.00	Total: 0.00%
	Total: 2	Total: 100.00%	Total: 0.00	Total: 0.00	Total: 0.00	Total: 0.00%

Report Criteria

Basic Incident Type (Fd1.21): Is Not Blank

Basic Incident Date Original (Fd1.3): Is Within last_32_days

Agency Name: Is Equal To Sonoma Valley Fire District

Basic Incident Zone/District Number (Fd1.32): Is Equal To SON8(33) - SVFD - Dist 08

Description

This report will be sent monthly to selected list

1 of 1 Printed On: 03/01/2025 11:42:00 AM



SVFD Monthly Incident Report

Basic Incident Type Code And Description (FD1.21)	Total Incidents	Total Incidents Percent of Incidents	Total Property Loss	Total Content Loss	Total Loss	Total Loss Percent of Total
Incident Type Category (FD1.21): 1 - Fire)					
111 - Building fire	1	0.21%				
114 - Chimney or flue fire, confined to chimney or flue	1	0.21%	0.00	0.00	0.00	
	Total: 2	Total: 0.43%	Total: 0.00	Total: 0.00	Total: 0.00	Total: 0.00%
Incident Type Category (FD1.21): 3 - Res	scue & Emer	gency Medical Service Incide	ent			
311 - Medical assist, assist EMS crew	1	0.21%				
320 - Emergency medical service, other	2	0.43%				
320A - ALS Inter-Facility Transport	3	0.64%				
321 - EMS call, excluding vehicle accident with injury	267	56.81%				
322 - Motor vehicle accident with injuries	8	1.70%				
324 - Motor vehicle accident with no injuries.	5	1.06%				
	Total: 286	Total: 60.85%	Total: 0.00	Total: 0.00	Total: 0.00	Total: 0.00%
Incident Type Category (FD1.21): 4 - Haz	zardous Cond	dition (No Fire)				
400 - Hazardous condition, other	15	3.19%				
412 - Gas leak (natural gas or LPG)	3	0.64%				
424 - Carbon monoxide incident	1	0.21%				
440 - Electrical wiring/equipment problem, other	1	0.21%				
	Total: 20	Total: 4.26%	Total: 0.00	Total: 0.00	Total: 0.00	Total: 0.00%
Incident Type Category (FD1.21): 5 - Ser	vice Call					
520 - Water problem, other	2	0.43%				
522 - Water or steam leak	1	0.21%				
542 - Animal rescue	1	0.21%				
550 - Public service assistance, other	6	1.28%				
552 - Police matter	1	0.21%				
553 - Public service	1	0.21%				
5531 - Tree Down	2	0.43%				
554 - Assist invalid	59	12.55%				
561 - Unauthorized burning	1	0.21%				
	Total: 74	Total: 15.74%	Total: 0.00	Total: 0.00	Total: 0.00	Total: 0.00%
Incident Type Category (FD1.21): 6 - God	od Intent Cal	l e				
600 - Good intent call, other	3	0.64%				
600A - Accidental Medical Alarm Button Push	3	0.64%				
600F - False Medical Call	6	1.28%				
611 - Dispatched and cancelled en route	44	9.36%				
622 - No incident found on arrival at dispatch address	7	1.49%				
631 - Authorized controlled burning	1	0.21%				
650 - Steam, other gas mistaken for smoke, other	1	0.21%				
651 - Smoke scare, odor of smoke	7	1.49%				
·						

1 of 2 Printed On: 03/02/2025 01:01:13 AM

Basic Incident Type Code And Description (FD1.21)	Total Incidents	Total Incidents Percent of Incidents	Total Property Loss	Total Content Loss	Total Loss	Total Loss Percent of Total
	Total: 72	Total: 15.32%	Total: 0.00	Total: 0.00	Total: 0.00	Total: 0.00%
Incident Type Category (FD1.21): 7 - Fa	lse Alarm & F	alse Call				
700 - False alarm or false call, other	1	0.21%				
711 - Municipal alarm system, malicious false alarm	1	0.21%				
715 - Local alarm system, malicious false alarm	1	0.21%				
733 - Smoke detector activation due to malfunction	1	0.21%				
735 - Alarm system sounded due to malfunction	2	0.43%				
745 - Alarm system activation, no fire - unintentional	5	1.06%				
746 - Carbon monoxide detector activation, no CO	1	0.21%				
	Total: 12	Total: 2.55%	Total: 0.00	Total: 0.00	Total: 0.00	Total: 0.00%
Incident Type Category (FD1.21): 8 - Se	evere Weather	r & Natural Disaster				
812 - Flood assessment	2	0.43%				
815 - Severe weather or natural disaster standby	1	0.21%				
	Total: 3	Total: 0.64%	Total: 0.00	Total: 0.00	Total: 0.00	Total: 0.00%
Incident Type Category (FD1.21): 9 - Sp	ecial Incident	Туре				
9001 - Issued In Error	1	0.21%				
	Total: 1	Total: 0.21%	Total: 0.00	Total: 0.00	Total: 0.00	Total: 0.00%
	Total: 470	Total: 100.00%	Total: 0.00	Total: 0.00	Total: 0.00	Total: 0.00%

2 of 2

Description

This report will be sent monthly to selected list

Printed On: 03/02/2025 01:01:13 AM



Sonoma Valley Fire District 630 2nd St. W. Sonoma, CA 95476 707-996-2102

www.sonomavalleyfire.org

SVFRA District 6 (KFPD) Incidents Within the District - by Type

Basic Incident Type Code And Description (FD1.21)	Total Incidents	Total Incidents Percent of Incidents	Total Property Loss	Total Content Loss	Total Loss	Total Loss Percent of Total
Incident Type Category (FD1.21): 1 - F	ire					
111 - Building fire	1	0.30%	100,000.00	15,000.00	115,000.00	98.29%
113 - Cooking fire, confined to container	1	0.30%				
140 - Natural vegetation fire, other	2	0.60%				
143 - Grass fire	1	0.30%				
	Total: 5	Total: 1.49%	Total: 100,000.00	Total: 15,000.00	Total: 115,000.00	Total: 98.29%
Incident Type Category (FD1.21): 3 - R	Rescue & Em	ergency Medical Service Inci	dent			
300 - Rescue, EMS incident, other	1	0.30%				
311 - Medical assist, assist EMS crew	2	0.60%				
321 - EMS call, excluding vehicle accident with injury	182	54.17%				
322 - Motor vehicle accident with injuries	8	2.38%				
324 - Motor vehicle accident with no injuries.	8	2.38%	2,000.00		2,000.00	1.71%
381 - Rescue or EMS standby	1	0.30%				
	Total: 202	Total: 60.12%	Total: 2,000.00	Total: 0.00	Total: 2,000.00	Total: 1.71%
Incident Type Category (FD1.21): 4 - H	azardous Co	ndition (No Fire)				
400 - Hazardous condition, other	17	5.06%				
412 - Gas leak (natural gas or LPG)	2	0.60%				
440 - Electrical wiring/equipment problem, other	1	0.30%				
444 - Power line down	2	0.60%				
445 - Arcing, shorted electrical equipment	2	0.60%				
	Total: 24	Total: 7.14%	Total: 0.00	Total: 0.00	Total: 0.00	Total: 0.00%
Incident Type Category (FD1.21): 5 - S	ervice Call					
511 - Lock-out	1	0.30%				
520 - Water problem, other	1	0.30%				
550 - Public service assistance, other	7	2.08%				
552 - Police matter	1	0.30%				
5531 - Tree Down	6	1.79%				
554 - Assist invalid	27	8.04%				
561 - Unauthorized burning	1	0.30%				
	Total: 44	Total: 13.10%	Total: 0.00	Total: 0.00	Total: 0.00	Total: 0.00%
Incident Type Category (FD1.21): 6 - G	ood Intent C	all				
600 - Good intent call, other	5	1.49%				
600A - Accidental Medical Alarm Button Push	3	0.89%				
611 - Dispatched and cancelled en route	23	6.85%				
622 - No incident found on arrival at dispatch address	1	0.30%				
651 - Smoke scare, odor of smoke	4	1.19%				
	Total: 36	Total: 10.71%	Total: 0.00	Total: 0.00	Total: 0.00	Total: 0.00%
Incident Type Category (FD1.21): 7 - Fa						
700 - False alarm or false call, other	6	1.79%				

1 of 2 Printed On: 03/01/2025 01:37:23 PM

Basic Incident Type Code And Description (FD1.21)	Total Incidents	Total Incidents Percent of Incidents	Total Property Loss	Total Content Loss	Total Loss	Total Loss Percent of Total
733 - Smoke detector activation due to malfunction	4	1.19%				
735 - Alarm system sounded due to malfunction	9	2.68%				
736 - CO detector activation due to malfunction	1	0.30%				
745 - Alarm system activation, no fire - unintentional	4	1.19%				
746 - Carbon monoxide detector activation, no CO	1	0.30%				
	Total: 25	Total: 7.44%	Total: 0.00	Total: 0.00	Total: 0.00	Total: 0.00%
	Total: 336	Total: 100.00%	Total: 102.000.00	Total: 15,000.00	Total: 117,000.00	Total: 100.00%

Report Criteria

Basic Incident Type (Fd1.21): Is Not Blank

Agency Name: Is Equal To Sonoma Valley Fire District

Basic Incident Zone/District Number (Fd1.32): Is Equal To SON6(33) - SVFD District 06 KW

Description

All incidents in District 6

2 of 2 Printed On: 03/01/2025 01:37:23 PM

Kenwood Fire Protection District

To: Board of Directors

From: Tony Ghisla

Re: March 1, 2025 Administrators Report and Updates

Date: March 1, 2025

- 1. Water Tender Update
- 2. Station Remodel update
- 3. Lighting/Roof/Flooring update
- 4. Form 700
- 5. Public Hearing for Parcel Tax April
- 6. Response to Sonoma Index attached

Since the early 1920's, the Kenwood Fire Department had been staffed with volunteers who lived in Kenwood. In the 1990's and early 2000's, existing volunteers were retiring, and it became difficult to recruit new volunteers who lived in Kenwood. Paid staff were hired in 2015 to provide medical and fire protection and most left for other opportunities. In 2023, Kenwood entered into an agreement with Sonoma Valley Fire District to staff the Kenwood station with 3 full time firefighters including a paramedic.

The Kenwood Board of Directors believes the consolidation will provide the Kenwood community with quality fire and medical services for years to come. Full-time staff have and will continue to provide faster and consistent response times when an emergency occurs. The addition of a staffed paramedic/firefighter is a great benefit, particularly in medical emergencies when a higher level of medical support is needed. In addition, Sonoma Valley will administer fire prevention and defensible space programs, including public education and emergency preparedness services to the community of Kenwood. The Kenwood volunteers are now Sonoma Valley volunteers and train and respond to calls throughout the larger district.

Kenwood Fire Protection District March 11, 2025 Board Meeting

- Claims for February
- Estimated Expenses for March

Kenwood Fire Protection District

Claims Detail 2 Pages

February 1 - 28, 2025

	Туре	Date N	um Na	me Memo/Description	Amount
	Check	02/06/2025 ACH	CALPERS Health	health for Feb	4,037.31
	Check	02/07/2025 2959	Ashe Cosgrove Tech Con	sultants server work	1,196.00
	Check	02/11/2025 2961	Kenwood Water	JAN water bill	109.59
	Check	02/11/2025 2963	Sonoma Valley Fire Distri	ct February staffing	171,977.87
	Check	02/12/2025 2962	Performance Pemf LLC	smoke checks on engines 3366 & 3389	550.00
	Check	02/12/2025 2964	William D. Ross	legal services	3,651.60
	Check	02/12/2025 2960	Salt & Stone	deposit - District dinner	400.00
	Check	02/18/2025 ACH	PG&E	PG&E month of Jan	2,036.06
	Check	02/20/2025 ACH	U.S. Bank Equipment Fina	ance copier lease	195.15
	Check	02/21/2025 2967	Salt & Stone	District dinner	2,100.00
	Check	02/26/2025 ACH	IBS PR Fee	payroll charge for Feb	82.10
	Check	02/27/2025 2966	SC Fire District	district dinner	275.00
	Check	02/28/2025 2965	Leete Generators	service	1,000.75
Total for Check					\$187,611.43
	СС	1/24/2025	6020 DK Embroidery & Mnogra	mming Director shirts	103.00
	СС	1/24/2025	6040 Comcast	Communication	143.05
	СС	1/24/2025	7201 Amazon	2 cycle fuel	42.48
	СС	1/27/2025	6080 Amazon	household	22.79
	СС	1/27/2025	7201 Nick Barbieri Trucking, LL	.C fuel for engines	553.13
	СС	1/27/2025	6080 Amazon	household	28.32
	СС	1/29/2025	6040 GoDaddy	Website	24.98
	СС	02/03/2025	7201 Amazon	2 cycle fuel	129.44
	СС	02/10/2025	6040 Adobe software	software	29.99
	СС	02/11/2025	6080 Amazon	household	31.38
	CC	02/11/2025	7201 The Home Depot	Deff	60.93

	Signature			Signature	
	Signature				
					\$192,996.10
Card Expenses		2/28/2025	5910 Payroll for February	Tony	\$2,505.18 \$2,879.49
Total for Credit	CC	02/19/2025	7201 Nick Barbieri Trucking, LLC	fuel for engines	528.80
	СС	02/19/2025	6040 FRONTIER	phone	382.01
	СС	02/19/2025	6040 FRONTIER	phone	83.52
	СС	02/18/2025	6040 Verizon	Communication	1.53
	СС	02/14/2025	6040 ATT Wireless	Communication	279.11
	СС	02/12/2025	6080 Amazon	household	32.64
	СС	02/12/2025	6080 Amazon	household	28.08

Signature

Signature

Kenwood Fire Bills to be paid in March 2025 Estimated

Vendor	Туре	Amount	Reoccuring	Frequency	How Paid
SV Fire	Feb Staffing	\$171,978	\$171,978	monthly	check
Cal Pers Health	Health Insurance	\$4,037	\$4,037	monthly	ach
Amazon (1)	Charges	\$1,000	\$650	monthly	ach
Comcast	Communications	\$122	\$122	monthly	ach
ATT	Communications	\$278	\$278	monthly	ach
Comcast Business	Communications	\$122	\$122	monthly	ach
Frontier	Communications	\$381	\$381	monthly	ach
Frontier	Communications	\$84	\$84	monthly	ach
Verizon	Communications	\$5	\$5	monthly	ach
Marin Data Savers	Server	\$6,000	\$0	as needed	check
Kenwood Water	Water	\$111	\$115	monthly	check
US Bank	Lease on Copier	\$195	\$195	monthly	ach
Go Daddy	Website	\$25	\$25	monthly	сс
Streamline	Annual website	\$0	\$0	annual	check
Recology	Garbage	\$72	\$72	monthly	сс
PGE	Electric	\$2,200	\$2,000	monthly	ach
Nick Barbierra	Fuel	\$550	\$1,000	monthly	сс
Bill Ross	Attorney	\$750	\$0	as needed	check
Friedmans	Supplies	\$0	\$0	as needed	check
Zoom	Meetings	\$0	\$0	annual	СС
Napa Auto	Parts	\$0	\$0	as needed	check
John Magnoli	Tech	\$250	\$150	monthly	check
Overhead Door	Repair on door	\$400	\$0	as needed	check
Western Exterminator	Rodents	\$500	\$250	monthly	check
Leete Generator	Service	\$1,000	\$0	semi annual	check
Salt and Stone (2)	Fire Dist Dinner	\$2,100	\$0	as needed	check
Hi Tech	Repairs 3396	\$30,000	\$0	as needed	check
IBS	Payroll charge	\$75	\$75	monthly	ach
Performance Testing	Smoke check 3396	\$250	\$0	annual	check
Ann Carinalli	Accounting	\$975	\$1,000	monthly	check
Payroll	Monthly	\$3,000	\$3,000	monthly	ach
AsheCosgrove	tech for server	\$3,000	\$0	as needed	check
PC network	tech for server	\$0	\$0	as needed	check
Total		\$229,460	\$185,539		

⁽¹⁾ Net charges of others listed

^{(2) 100%} reimbursed paid by attendees.

Kenwood Fire Protection District March 11, 2025 Board Meeting Action Items

• None

Kenwood Fire Protection District March 11, 2025 Board Meeting Non-Action Items

- LAFCO Update
- Discussion Item-Directors for new district
- Follow up re memo from Directors Atkin and Moretti
- Form 700
- Committee Reports-HR, Consolidation, Facilities, Finance and Grants

Kenwood Fire Protection District March 11, 2025 Board Meeting Financial Information

- Cash in Bank
- Income Statement

Kenwood Fire Protection District

Cash in the Bank

As of February 28, 2025

Bank	Account Type	Amount
Exchange Bank	Operating	\$74,190
Exchange Bank	Payroll	\$2,309
Cal Class	Operating	\$917,348
Cal Class	Reserves	\$2,545,640
County of Sonoma*	Reserves	\$406,585
		\$3,946,072

^{*}as of 1/31/25

Kenwood Fire Protection District Budget vs. Actuals: FY_2024_2025 YTD February 2025

	YTE) February	F	inal Annual Budget	\$ L	eft in Budget	% of Budget Used
Income					<u> </u>		
10 - Tax Revenue							
1000 - Prop Taxes - CY Secured		571,512.26		1,076,221.00		504,708.74	53.10%
1001 - CY Direct Charges		233,189.50		425,626.00		192,436.50	54.79%
1011 SB2557 Prop Tax Admin		-3,625.15		-10,469.00		-6,843.85	34.63%
1012 County Sales Tax Measure H		0.00		869,550.00		869,550.00	0.00%
1020 - Prop Tax CY Supp		0.00		0.00		0.00	0.00%
1040 - Property Tax - CY Unsec		31,253.64		31,124.00		-129.64	100.42%
1050 - Supplemental Prop Taxes -CY		9,614.83		35,399.00		25,784.17	27.16%
1051 -Supplemental Prop Taxes - PY		-2.30		-66.00		-63.70	3.48%
1059 - Prop Taxes - PY, Unsecured		0.00		1,222.00		1,222.00	0.00%
1060 Prop Taxes - PY, Secured		0.00		129.00		129.00	0.00%
1061 PY Direct Charges		4,892.23		339.00		-4,553.23	1443.14%
1070 State-Other In-Lieu Tax		18.39		18.00		-0.39	102.17%
1500 Wildfire Tax Loss		0.00		0.00		0.00	0.00%
Total 10 - Tax Revenue	\$	846,853.40	\$	2,429,093.00	\$	1,582,239.60	34.86%
17 - Use of Money/Prop							
1700-05 Interest on Capital Funds		0.00		0.00		0.00	0.00%
1700-01 Other Interest Earnings		34,038.07		70,000.00		35,961.93	0.00%
Total 17 - Use of Money/Prop	\$	34,038.07	\$	70,000.00	\$	35,961.93	48.63%
20 - Intergovernmental Revenues							
2050 Stabilization Payment		0.00		0.00		0.00	0.00%
2060 Revenue Sharing		201,865.95		206,587.00		4,721.05	97.71%
2081 - Highway Rentals		8.35		5.00		-3.35	167.00%
2440 - HOPTR		666.95		2,000.00		1,333.05	33.35%
Total 20 - Intergovernmental Revenues	\$	202,541.25	\$	208,592.00	\$	6,050.75	97.10%
30 - Charges for Services							
3661 - Fire Control Services		0.00		0.00		0.00	0.00%
3700 - Copy/Transcribe Fees		0.00		0.00		0.00	0.00%
Total 30 - Charges for Services	\$	0.00	\$	0.00	\$	0.00	
40 - Miscellaneous Revenues							
4040 Miscellaneous Revenue		60,349.10		0.00		-60,349.10	0.00%
4640 Operating Transfer In-Roll Over		0.00		0.00		0.00	0.00%
Total 40 - Miscellaneous Revenues	\$	60,349.10	\$	0.00	-\$	60,349.10	0.00%
Unapplied Cash Payment Income		0.00		0.00		0.00	0.00%
Total Income	\$	1,143,781.82	\$	2,707,685.00	\$	1,563,903.18	42.24%
Gross Profit	\$	1,143,781.82	\$	2,707,685.00	\$	1,563,903.18	42.24%

Expenses							
50 Salaries/Emp Benefits		4 070 05		4.050.00		070.05	00.000/
5913 Director Stipend		1,373.35		1,650.00		276.65	83.23%
5914 Volunteer Stipend		1,076.14		0.00		-1,076.14	0.00%
5922 FICA ER Expense		1,967.37		4,650.00		2,682.63	42.31%
5923 CALPERS Retirement		36,655.69		0.00		-36,655.69	0.00%
5924 Medicare ER Exp		3,198.83		1,088.00		-2,110.83	294.01%
5930 CALPERS Health/Dental/Visi		30,900.51		46,000.00		15,099.49	67.18%
5940 - WORKERS COMP		40,426.00		41,000.00		574.00	98.60%
Gross Wages		4 500 400 00		0.405.000.00		FF0 F00 04	70.040/
5910-Perm Positions		1,568,490.69		2,125,000.00		556,509.31	73.81%
5911-Extra Help		7,096.64		0.00		-7,096.64	0.00%
5912-Overtime		2,161.83	_	0.00	•	-2,161.83	0.00%
Total Gross Wages	\$	1,577,749.16		<u> </u>	\$	547,250.84	74.25%
Total 50 Salaries/Emp Benefits	\$	1,693,347.05	\$	2,219,388.00	\$	526,040.95	76.30%
60 - Services/Supplies							/
6020-Clothing/Personal		2,952.47		0.00		-2,952.47	0.00%
6021-Uniform Expense(Daren)		297.63		0.00		-297.63	0.00%
6022-Clothing/Safety		27.46		0.00		-27.46	0.00%
6040-Communications		7,969.73		10,000.00		2,030.27	79.70%
6080-Household Expense		2,792.34		5,000.00		2,207.66	55.85%
6100-Insurance		27,480.12		26,747.00		-733.12	102.74%
6140-Maintenance-Equipment		7,038.23		21,100.00		14,061.77	33.36%
6180-Maintenance-Bldgs/Imp.		12,780.78		11,000.00		-1,780.78	116.19%
6280-Memberships		462.50		2,500.00		2,037.50	18.50%
6400-Office Expense		5,912.19		5,000.00		-912.19	118.24%
6457-Computer Charges		3,784.97		8,000.00		4,215.03	47.31%
6461-Supplies/Expenses(Ops)		3,421.13		5,500.00		2,078.87	62.20%
Subtotal Supplies/Services		74,919.55		94,847.00		19,927.45	78.99%
6500-Professional/Special Svcs.		27,950.58		0.00		-27,950.58	0.00%
6500.01 Professional/Special Services		6,279.75		12,000.00		5,720.25	52.33%
6500.02 Bank/Bankcard Service Charge		124.88		0.00		0.00	0.00%
6500.03 PR Processing Fee		1,250.65		0.00		790.30	0.00%
Total 6500-Professional/Special Svcs.	\$	35,605.86	\$	12,000.00	-\$	23,605.86	296.72%
60-Supplies/Services		00,000.00	<u> </u>	12,000.00		20,000.00	200.1270
6526-REDCOM/Dispatch		10,247.68		8,500.00		-1,747.68	120.56%
6576-Actuarial Services		0.00		1,500.00		1,500.00	0.00%
6587-LAFCO Charges		1,856.00		20,000.00		18,144.00	9.28%
6630-Audit/Accounting Srvc.		15,525.00		18,500.00		2,975.00	83.92%
6637-Prop.Tax Admin Fee		0.00		500.00		500.00	0.00%
6800-Public/Legal Notices		0.00		1,000.00		1,000.00	0.00%
6880-Small Tools/Equip.		71.14		7,500.00		7,428.86	0.95%
7005-Election Expense		240.00		0.00		-240.00	0.00%
7120-Training/InService		0.00		0.00		0.00	0.00%
7201-Gas/Oil/Fuel		6,655.55		18,500.00		11,844.45	35.98%
7300-Trans./Travel/Meetings		0.00		1,500.00		1,500.00	0.00%
7320-Utilities		16,503.19		25,000.00		8,496.81	66.01%
Sub total	\$	51,098.56	\$	102,500.00	\$	51,401.44	49.85%
Total 60 - Services/Supplies	\$	161,623.97		131,847.00	\$	4,818.40	122.58%
8510 Capital Outlay-Bldg Imp	*	43,201.12	*	10,000.00	~	-33,201.12	432.01%
8560 Capital Outlay-Equipment		0.00		10,000.00		10,000.00	0.00%
8620-UNCLM-OT-Within a Fund		0.00		0.00		0.00	0.00%
8621 UNCLM-OT-WITHIN A FUN (PAYROLL)		0.00		0.00		0.00	0.00%
· · · · · · · · · · · · · · · · · · ·		0.00		5.50		0.00	2.00/0

8642-General-To/From -Trust		0.00	258,950.00		258,950.00	0.00%
Total Expenses	\$	1,787,646.73	\$ 2,600,838.00	\$	813,191.27	68.73%
Net Operating Income	-\$	643,864.91	\$ 106,847.00	\$	750,711.91	0.00%
Other Income						
Bank Interest Earned		125.59	0.00		-125.59	0.00%
Total Other Income	\$	125.59	\$ 0.00	-\$	125.59	0.00%
Net Other Income	\$	125.59	\$ 0.00	-\$	125.59	0.00%
Net Income	-\$	643,739.32	\$ 106,847.00	\$	750,586.32	0.00%